

COURSE OVERVIEW EE0190(SE2)-4D Troubleshooting Techniques (Advanced)

Course Title

Troubleshooting Techniques (Advanced)

Course Date/Venue

October 07-10,2024/Boardroom 1, Elite Byblos Hotel Al Barsha, Sheikh Zayed Road, Dubai, UAE

Course Reference

EE0190(SE2)-4D

Course Duration/Credits Four days/2.4 CEUs/24 PDHs

Course Description







This practical and highly-interactive course includes various practical sessions and exercises. Theory learnt will be applied using our state-of-the-art simulators.

Over the past two decades we have seen alarming increases in frequency and severity of electrical system failures. Estimates on the annual costs to industry from power related anomalies have ranged from \$30 billion to \$200 billion. When an electrical system malfunctions, it is not only expensive to make repairs, but can be a disaster in terms of fire loss as well. Electrical system malfunctions are the leading cause of fire in both industrial and commercial facilities. Electrical losses continue to top the list as the equipment category with the most premature breakdowns, which cost business and industry through extra expense, disruptions and lost

The systematic troubleshooting of electrical distribution systems has been one of the most persistent and difficult problems facing the industry. The performance and characteristics of electrical system configurations are vital factor in reducing or increasing the effect of failure on the system as earthing system, switch gear, protective relays, active and reactive power generation, etc.



EE0190(SE2) -4D- Page 1 of 9





During this interactive course, participants will learn the logical systematic strategy for approaching machine faults and narrowing to the cause, starting with visual symptoms and evidence gathering techniques, essential logical thinking approaches to narrow down a problem area to a specific circuit, navigation of the systems and testing and verification of a fix; which interventions are low risk and which carry the possibility of making things worse (by adding a second fault into the system); which components need a setup routine when changed-out vs. those that are simple plug and play; the electrical schematics to enable cause and effect relationships to be determined and test points to be established; the effective strategies for faults including: open circuits, faulty components pulling down the power supply voltage, faulty coils, machine interlock loop faults, DC & AC short circuits, faulty sensors, sticky contacts, timer faults; the safe work practices for when to work live, de-energized and when and how to isolate, Lock and Tag for maintenance; and communicate effectively to the next shift, document progress on an unresolved fault and vital skill for avoiding repeated steps.

Course Objectives

Upon the successful completion of this course, each participant will be able to:-

- Apply a logical systematic strategy for approaching machine faults and narrowing to the cause, starting with visual symptoms and evidence gathering techniques, essential logical thinking approaches to narrow down a problem area to a specific circuit, navigation of the systems and testing and verification of a fix
- Evaluate which interventions are low risk and which carry the possibility of making things worse (by adding a second fault into the system)
- Identify which components need a setup routine when changed-out vrs those that are simple plug and play
- Describe electrical schematics to enable cause and effect relationships to be determined and test points to be established
- Apply effective strategies for faults including: open circuits, faulty components pulling down the power supply voltage, faulty coils, machine interlock loop faults, DC & AC short circuits, faulty sensors, sticky contacts, timer faults
- Apply safe work practices for when to work live, de-energized and when and how to isolate, Lock and Tag for maintenance
- · Communicate effectively to the next shift, document progress on an unresolved fault and vital skill for avoiding repeated steps

Who Should Attend

This course covers systematic techniques of troubleshooting and fault analysis of electrical distribution systems and control circuits for engineers, supervisors and other technical staff who work in transmission, distribution, maintenance, operation, control and analysis of utilities and industrial electrical networks.

Accommodation

Accommodation is not included in the course fees. However, any accommodation required can be arranged at the time of booking.



EE0190(SE2) -4D- Page 2 of 9





Course Certificate(s)

Internationally recognized certificates will be issued to all participants of the course who completed a minimum of 80% of the total tuition hours.

Certificate Accreditations

Certificates are accredited by the following international accreditation organizations:-

The International Accreditors for Continuing Education and Training (IACET AOEI USA)

Haward Technology is an Authorized Training Provider by the International Accreditors for Continuing Education and Training (IACET), 2201 Cooperative Way, Suite 600, Herndon, VA 20171, USA. In obtaining this authority, Haward Technology has demonstrated that it complies with the ANSI/IACET 2018-1 Standard which is widely recognized as the standard of good practice internationally. As a result of our Authorized Provider membership status, Haward Technology is authorized to offer IACET CEUs for its programs that qualify under the ANSI/IACET 2018-1 Standard.

Haward Technology's courses meet the professional certification and continuing education requirements for participants seeking Continuing Education Units (CEUs) in accordance with the rules & regulations of the International Accreditors for Continuing Education & Training (IACET). IACET is an international authority that evaluates programs according to strict, research-based criteria and guidelines. The CEU is an internationally accepted uniform unit of measurement in qualified courses of continuing education.

Haward Technology Middle East will award 2.4 CEUs (Continuing Education Units) or 24 PDHs (Professional Development Hours) for participants who completed the total tuition hours of this program. One CEU is equivalent to ten Professional Development Hours (PDHs) or ten contact hours of the participation in and completion of Haward Technology programs. A permanent record of a participant's involvement and awarding of CEU will be maintained by Haward Technology. Haward Technology will provide a copy of the participant's CEU and PDH Transcript of Records upon request.

- *** BAC
- British Accreditation Council (BAC)

Haward Technology is accredited by the British Accreditation Council for Independent Further and Higher Education as an International Centre. BAC is the British accrediting body responsible for setting standards within independent further and higher education sector in the UK and overseas. As a BAC-accredited international centre, Haward Technology meets all of the international higher education criteria and standards set by BAC.

Training Methodology

All our Courses are including Hands-on Practical Sessions using equipment, State-ofthe-Art Simulators, Drawings, Case Studies, Videos and Exercises. The courses include the following training methodologies as a percentage of the total tuition hours:-

30% Lectures

- Practical Workshops & Work Presentations 20%
- 30% Hands-on Practical Exercises & Case Studies
- 20% Simulators (Hardware & Software) & Videos

In an unlikely event, the course instructor may modify the above training methodology before or during the course for technical reasons.



EE0190(SE2) -4D- Page 3 of 9





Course Instructor(s)

This course will be conducted by the following instructor(s). However, we have the right to change the course instructor(s) prior to the course date and inform participants accordingly:



Dr. Ahmed El-Sayed, PhD, MSc, BSc, is a Senior Electrical & Instrumentation Engineer with 35 years of extensive experience within the Oil, Gas, Power, Petroleum, Petrochemical and Utilities industries. His experience widely covers in the areas of Advanced Distributed Control System (DCS), DCS Operation & Safetv Configuration, **DCS** Troubleshooting, **DCS** Yokogawa ProSafe-RS Instrumented System, DCS Yokogawa Centum VP, DCS Emerson DeltaV, DCS GE Mark VI, Programable Logic Controller (PLC), Supervisory Control & Data Acquisition

Systems, Process Control, Control Systems & Data Communications, (SCADA) Instrumentation, Automation, Valve Tuning, Safety Instrumented Systems (SIS), Safety Integrity Level (SIL), Emergency Shutdown (ESD), Telemetry Systems, Boiler Control & Instrumentation, Advanced Process Control (APC) Technology, Practical Fiber-Optics Technology, Compressor Control & Protection, GE Gas Turbines, Alarm Management Systems, Engine Management System, Fieldbus Systems, NEC (National Electrical Code), NESC (National Electrical Safety Code), Electrical Safety, Electrical Hazards Assessment, Electrical Equipment, Electrical Transient Analysis Program (ETAP), Power Quality, Power Network, Power Distribution, Distribution Systems, Power Systems Control, Power Systems Security, Power Electronics, Power System Harmonics, Power System Planning, Control & Stability, Power Flow Analysis, Smart Grid & Renewable Integration, Power System Protection & Relaying, Economic Dispatch & Grid Stability Constraints in Power Plants, Electrical Demand Side Management (DSM), Electrical Substations, Substation Automation Systems & Application (IEC 61850), Distribution Network System Design, Distribution Network Load, Electrical Distribution Systems, Load Forecasting & System Upgrade (Distribution), Overhead Power Line Maintenance & Patrolling, High Voltage Switching Operations, Industrial UPS Systems & Battery Power Supplies, Electric Motors & Variable Speed Drives, Generator Maintenance & Troubleshooting, Generator Excitation Systems & AVR, Transformer Maintenance & Testing, Lock-Out & Tag-Out (LOTO), Confined Workspaces and Earthing & Grounding, He is currently the Systems Control Manager of Siemens where he is in-charge of Security & Control of Power Transmission Distribution & High Voltage Systems and he further takes part in the Load Records Evaluation & Transmission Services Pricing.

During his career life, Dr. Ahmed has been actively involved in different Power System Activities including Roles in Power System Planning, Analysis, Engineering, HV Substation Design, Electrical Service Pricing, Evaluations & Tariffs, Project Management, Teaching and Consulting. His vast industrial experience was honed greatly when he joined many International and National Companies such as Siemens, Electricity Authority, Egyptian Electricity Holding, Egyptian Refining Company (ERC), GASCO, Tahrir Petrochemicals Project, and ACETO industries as the Instrumentation & Electrical Service Project Manager, Energy Management Engineer, Department Head, Assistant Professor, Project Coordinator, Project Assistant and Managing Board Member where he focused more on dealing with Technology Transfer, System Integration Process and Improving Localization. He was further greatly involved in manufacturing some of Power System and Control & Instrumentation Components such as Series of Digital Protection Relays, MV VFD, PLC and SCADA System with intelligent features.

Dr. Ahmed has PhD, Master & Bachelor degrees in Electrical Engineering from the University of Wisconsin Madison, USA and Ain Shams University, respectively. Further, he is a Certified Instructor/Trainer, a Certified Internal Verifier/ Assessor/Trainer by the Institute of Leadership and Management (ILM), an active member of IEEE and ISA as well as numerous technical and scientific papers published internationally in the areas of Power Quality, Superconductive Magnetic Energy Storage, SMES role in Power Systems, Power System Blackout Analysis, and Intelligent Load Shedding Techniques for preventing Power System Blackouts, HV Substation Automation and Power System Stability.



EE0190(SE2) -4D- Page 4 of 9





Course Fee

US\$ 4,500 per Delegate + VAT. This rate includes H-STK[®] (Haward Smart Training Kit), buffet lunch, coffee/tea on arrival, morning & afternoon of each day.

Course Program

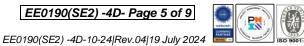
The following program is planned for this course. However, the course instructor(s) may modify this program before or during the course for technical reasons with no prior notice to participants. Nevertheless, the course objectives will always be met:

Day 1:	Monday, 07 th of October 2024
0730 – 0800	Registration & Coffee
0800 - 0815	Welcome & Introduction
0815 - 0830	PRE-TEST
0830 - 0930	<i>Introduction to Electrical System Troubleshooting</i> <i>Skills and Qualifications Required to Perform Testing and Troubleshooting</i> • <i>Systematic Approach to Electrical System Troubleshooting</i> • <i>Documentation</i> <i>Required to Perform Troubleshooting</i>
0930 - 0945	Break
0945 – 1030	<i>Introduction to Electrical System Troubleshooting (cont'd)</i> <i>Electrical System Parameters Trending • Safety Requirements- CSA Z462</i>
1030 - 1230	<i>Electrical Safety Requirements During System installation & Equipment</i> <i>Maintenance</i> <i>Construction Site Considerations</i> • <i>Safety During Electrical Testing</i> • <i>Temporary</i> <i>Generators and Construction Power</i> • <i>Personal Protective Equipment Voltage</i> <i>Detection Equipment, Hot-Sticks, Grounds</i> • <i>Temporary Grounds</i>
1230- 1245	Break
1245 - 1420	<i>Electrical Safety Requirements During System installation & Equipment</i> <i>Maintenance (cont'd)</i> <i>Interlocking • Tagging and Permits • Qualified Electrical Personnel • Roles and</i> <i>Duty of Authorizing Testing Personnel</i>
1420 - 1430	Recap Using this Course Overview, the Instructor(s) will Brief Participants about the Topics that were Discussed Today and Advise Them of the Topics to be Discussed Tomorrow
1430	Lunch & End of Day One

Day 2:	Tuesday, 08 th of October 2024
0730 - 0930	Testing Procedures
	DC Voltage Testing Techniques • Insulation Resistance Tests • Step Voltage and
	High Voltage Tests
0930 - 0945	Break
0910 - 1030	Testing Procedures (cont'd)
	Testing Power Factor Correcting Capacitors • AC Voltage Testing Techniques •
	Power Factor and Dissipation Factor Tests
1030 - 1230	Electrical Testing Low Voltage Equipment
	Generators and Backup Generators • Vibration Monitoring • ATS – Automatic
	Transfer System • UPS & Battery Systems • VFD –Current and Voltage, Scalar
	Vector and Direct Torque Control Type • Complex Electromechanical Systems



EE0190(SE2) -4D- Page 5 of 9







1230- 1245	Break
1245 - 1420	<i>Electrical Testing Low Voltage Equipment (cont'd)</i> AC and DC Motors • PLC and PAC Systems • Robotics and Servo Systems • Industrial Networks • MCC and Motor Generator Group Systems • Motor and Generators Relay Protection • Typical Predictive Maintenance Example for Motors and Drive System
1420 - 1430	Recap Using this Course Overview, the Instructor(s) will Brief Participants about the Topics that were Discussed Today and Advise Them of the Topics to be Discussed Tomorrow
1430	Lunch & End of Day Two

Day 3:	Wednesday, 09 th of October 2024
0730 - 0930	Medium Voltage Equipment Troubleshooting Switchgear Troubleshooting • Medium Voltage Circuit Breakers and Re-Closures:
	Vacuum; SF6 and Oil Types • Medium Voltage Buss Bars • Medium Voltage Switches • Power Fuses and Supports
0930 - 0945	Break
0910 – 1030	Medium Voltage Equipment Troubleshooting (cont'd)Power Electronics and Power Factor Correction Systems • Medium VoltageInstrumentation • Switchgear Relay Protection Systems • SCADA, RTU and BayControllers • Predictive Maintenance for Switchgear and Medium VoltageBreakers
1030 - 1230	Remote Instrumentation & On-Line Monitoring SystemsImplementing Transformer Vibration Monitoring System- LAB VIEWTransformer Oil Monitoring SystemsETAP Remote Monitoring System forHigh and Medium VoltagePI System Parameter Monitoring and TrendingMedium Voltage Motors Monitoring SystemGenerator Monitoring SystemUsing Rockwell Technology
1230-1245	Break
1245 - 1420	Grounding System Maintenance & Testing requirements Testing Requirements of The Grounding Systems • Instrumentation Used for Testing Grounding Systems • Corrective Action Plan to Maintain Grounding Systems Parameters: GPR; Touch and Step Potential • Safety Grounding and Bonding • Avoiding Ground Loop
1420 - 1430	RecapUsing this Course Overview, the Instructor(s) will Brief Participants about theTopics that were Discussed Today and Advise Them of the Topics to be DiscussedTomorrow
1430	Lunch & End of Day Three

Day 4:	Thursday, 10 th of October 2024
0730 – 0930	<i>High Voltage Testing & Troubleshooting</i> <i>Switchyards and High-Power Systems</i> • <i>High Voltage SF6 Breakers</i> <i>Troubleshooting</i> • <i>High Voltage Switches</i> • <i>MCOV Testing</i> • <i>Underground and</i> <i>Overhead Transmission Systems</i>
0930 - 0945	Break
0945 – 1030	<i>High Voltage Testing & Troubleshooting (cont'd)</i> <i>Typical Instrumentation Used For High Voltage Systems</i> • <i>Relay Protection</i> <i>Systems</i> • <i>SCADA Systems, RTU</i> • <i>Predictive Maintenance Requirements For</i> <i>High Voltage Breakers</i>



EE0190(SE2) -4D- Page 6 of 9
EE0190(SE2) -4D-10-24|Rev.04|19 July 2024

AWS



UKAS

Approved training provider 4992

IACET



	Power Transformers Troubleshooting
1030 - 1230	Main Core System • Bushing System • On Load and Off Load Tap Changer • Oil Parameters-DGA • Ventilation and Cooling Systems • Auxiliary Systems and
	Instrumentation
1230-1245	Break
1245 - 1345	Power Transformers Troubleshooting (cont'd)
	Transformer Relay Protection • Power Transformer Troubleshooting Example •
	Power Transformer Predictive Maintenance and Life Expectation • The
	Troubleshooting Method, Demonstrated • Fully Functional, Pre-Wired Leadscrew
	with Locating Solenoid and Sensors. All Cables Labelled to Match Supporting
	Schematics, One Kit Per Learner. 15 Faults. • Practice Troubleshooting with
	Simulations. Simutech Troubleshooting Software Including 3 Phase Reversing
	Motor Circuit Troubleshooting and Filling and Mixing Tank Process Controlled
	by a PLC. 20 Faults
1345 - 1400	Course Conclusion
	Using this Course Overview, the Instructor(s) will Brief Participants about the
	Course Topics that were Covered During the Course
1400 - 1415	POST-TEST
1415 – 1430	Presentation of Course Certificates
1430	Lunch & End of Course



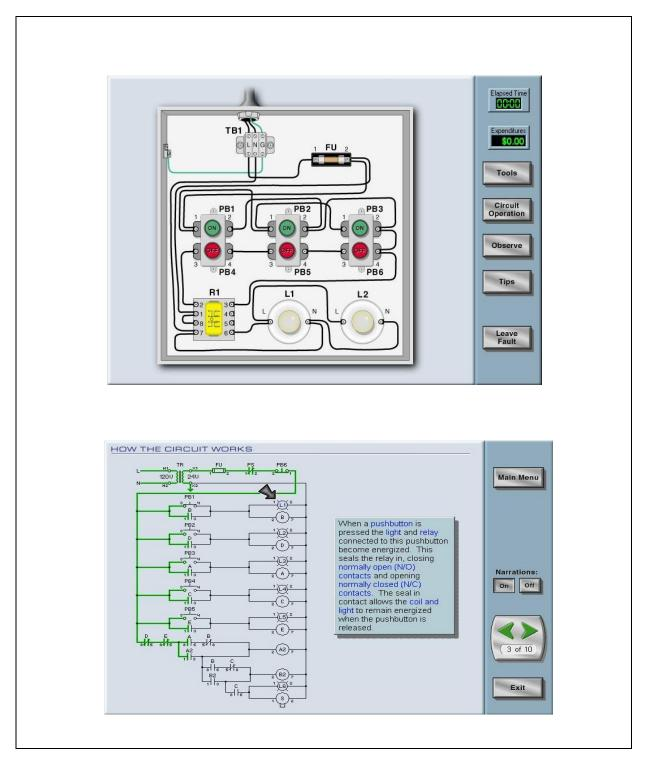
EE0190(SE2) -4D- Page 7 of 9





Simulator (Hands-on Practical Sessions)

Practical sessions will be organized during the course for delegates to practice the theory learnt. Delegates will be provided with an opportunity to carryout various exercises using our state-of-the-art simulator "Simutech Troubleshooting Electrical Circuits V4.1".

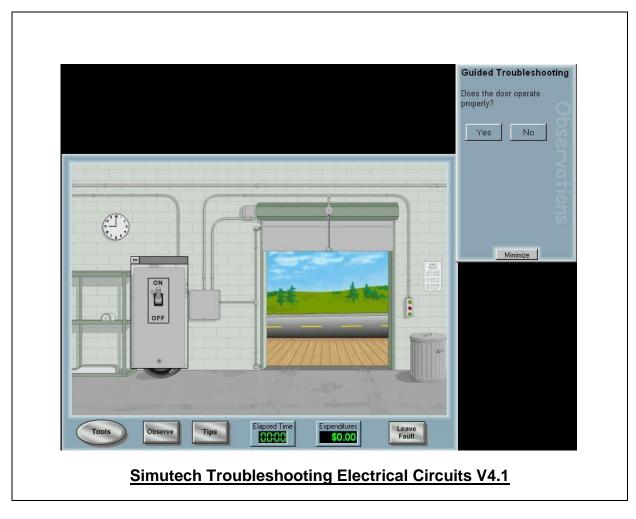




EE0190(SE2) -4D- Page 8 of 9







Course Coordinator

Mari Nakintu, Tel: +971 2 30 91 714, Email: mari1@haward.org



EE0190(SE2) -4D- Page 9 of 9

