

COURSE OVERVIEW FE0670-10D API 510: Pressure Vessel Inspector

(API Exam Preparation Training)

Course Title

API 510: Pressure Vessel Inspector (API Exam Preparation Training)

Course Date/Venue

October 06-17, 2024/Al Azziya Hall, The Proud Hotel Al Khobar, KSA

Exam Window/Venue

January 03-24, 2025/Abu Dhabi, Dubai, Al-Khobar, Jeddah, Kuwait, Amman, Beirut, Cairo, Manama and Muscat. Participant has the optionto attend at any of the above cities

Exam Registration Closing Date

October 25, 2024

Course Duration/Credits

Ten days (80 hours)/8.0 CEUs/80 PDHs

Course Reference

FE0670-10D

Course Description



This practical and highly-interactive course includes practical sessions and exercises where participants carryout welding inspection. Theory learnt in the class will be applied using our state-of-the-art simulators.



This course is designed to train individuals who are interested in obtaining the API 510 Pressure Vessel Inspector Certification, as well as those who are seeking a better understanding of ASME Section VIII and IX code requirements. Included with the course is a pre-study guide and student classroom workbook. The student receives instruction regarding how to take the test, as well as insight into the intricacies of "real world" situations. Daily tests are designed to gauge students' proficiency and understanding of the material.



The course covers head and shell calculations, hydrostatic test pressure calculations, reinforcement calculations, shell external pressure calculations, impact test requirements and determination, development and review of welding documentation and NDE requirement.

Haward Technology is proud of its **90% pass rate** on all our API sponsored courses.























Course Objectives

Upon the successful completion of this course, each participant will be able to:-

- Get prepared for the next API 510 exam and have enough knowledge and skills to pass such exam in order to get the API 510 certification
- Apply and gain an in-depth knowledge on API 510 pressure vessel code: maintenance, inspection, rating, repair and alteration (API exam preparation training)
- Identify the service restrictions, joint efficiencies and radiography and discuss vessels under internal pressures like shell and head calculations
- Recognize maximum allowable working pressure and define hydrostatic head pressure and hydrostatic, pneumatic tests and test gauges
- Employ postweld heat treatment and identify UW-16 minimum requirements for attachment welds at openings
- Describe and identify the UCS66_UG84 charpy impact
- Carryout material name plates data reports and apply corrosion calculations
- Discuss ASME section IX overview and write a welding procedure specification and welders qualification
- Review WPS's and PQR's, API 510 and define ASME section-V: NDE articles 1,2,6,7 and 23 (section SE-797 only)
- Analyze API 577 welding inspection and metallurgy, implement how part 0 works and damage mechanisms part 1 and 2
- Discuss API 572 pressure vessel inspection and API 576 pressure relieving devices
- Describe API 578 material verification program for new and existing alloy piping systems API recommended practice
- Apply repair of pressure equipment and piping in accordance with ASME PCC-2 standard
- Discuss the applicability and limitations of repair methods covered by ASME PCC-2 and choose the correct repair technique for given defects
- Employ cost-effective repairs and detailed repair methods and inspection techniques
- Inspect pressure vessels, rating, repair and alteration and apply remaining life calculation of pressure vessels
- Identify butt-welded insert plates in pressure components, weld overlay to repair internal thinning, welded leak box repair and full encirclement steel reinforcing sleeves for piping
- Recognize fillet welded patches, alternatives to post-weld heat treatment, in-service welding onto carbon steel pressure components or pipelines and weld build-up, weld overlay and clad restoration
- Carryout flange repair, mechanical clamp repair, inspection and repair of shell and tube heat exchangers and examination and testing
- Apply pressure and tightness testing of piping and equipment, pneumatic testing and nondestructive examination in lieu of pressure testing for repairs and alterations
- Discuss the relevance of ASME PCC-2 standard with API 510 and API 570 codes as well as implement proper documentation and records of repairs

Who Should Attend

This course prepares participants for the API 510 exam. It is designed for those involved in the maintenance, inspection, rating, repair and alteration of pressure vessel such as inspectors and inspection engineers. Other engineers, managers and technical staff who are dealing with pressure vessel will also benefit from this course.

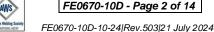






















Exam Eligibility & Structure

Exam Candidates shall have the following minimum pre-requisites:-

Education	Years of Experience	Experience Required
BS or higher in engineering or technology or 3+ years of military service in a technical role (Dishonorable discharge disqualifies credit)	1 year	Supervision or performance of inspection activities as described in API 510
2-year Associate's degree or certificate in engineering or technology or 2 years of military service in a technical role (Dishonorable discharge disqualifies credit)	2 years	Design, fabrication, repair, operation, or inspection of pressure vessels, of which one year <u>must</u> be in supervision or performance of inspection activities as described in API 510
High school diploma or equivalent	3 years	Design, fabrication, repair, operation, or inspection of pressure vessels, of which one year <u>must</u> be in supervision or performance of inspection activities as described in API 510
No formal education	5 or more years	Design, fabrication, repair, operation, or inspection of pressure vessels, of which one year <u>must</u> be in supervision or performance of inspection activities as described in API 510

Required Codes & Standards

Listed below are the effective editions of the publications required for this exam for the date(s) shown above. Each participant must purchase these documents separately and have them available for use during the class as their cost is not included in the course fees:-

- API Standard 510, Pressure Vessel Inspection Code: In-service Inspection, Rating, Repair, and Alteration, 11th Edition, October 2022, with Errata 1 (March 2023)
- API Recommended Practice 571, Damage Mechanisms Affecting Fixed Equipment in the Refining Industry, 3rd Edition, March 2020

ATTENTION: Only the following sections / mechanism from RP 571 are included on the exam:

Section	2	Terms and Definitions
Par.	3.3	Amine Stress Corrosion Cracking
	3.8	Atmospheric Corrosion
	3.11	Brittle Fracture
	3.14	Caustic Corrosion
	3.15	Caustic Stress Corrosion Cracking
	3.17	Chloride Stress Corrosion Cracking
	3.20	Cooling Water Corrosion
	3.22	Corrosion Under Insulation (CUI)





















- 3.27 **Erosion/Erosion-Corrosion**
- High-temperature Hydrogen Attack 3.36
- 3.37 Hydrochloric Acid Corrosion
- 3.43 Mechanical Fatigue (including Vibration-induced Fatigue)
- 3.58 Sour Water Corrosion (Acidic)
- 3.61 Sulfidation
- 3.67 Wet H₂S Damage (Blistering/HIC/SOHIC/SCC)
- API Recommended Practice 572, Inspection Practices for Pressure Vessels, 4th Edition, December 2016
- API Recommended Practice 576, Inspection of Pressure-Relieving Devices, 4th Edition, **April 2017**
- API Recommended Practice 577, Welding Processes, Inspection and Metallurgy, 3rd Edition, October 2020
- API Recommended Practice 578, Guidelines for a Material Verification Program (MVP) for New and Existing Assets, 3rd edition, February 2018
- American Society of Mechanical Engineers (ASME), Boiler and Pressure Vessel Code, 2021 **Edition**
 - i. Section V. Nondestructive Examination, Articles 1, 2, 6, 7 and 23 (Section SE-797 only)
 - ii. Section VIII, Rules for Construction of Pressure Vessels, Division 1; Introduction (U), UG, UW, UCS, Appendices 1-4, 6, 8 and 12
 - iii. Section IX, Qualification Standard for Welding, Brazing and Fusing Procedures; Welders; Brazers; and Welding, Brazing and Fusing Operators. (Welding only)
- American Society of Mechanical Engineers (ASME) PCC-2, Repair of Pressure Equipment and Piping, 2022

ATTENTION: The Examination will cover each referenced Article and its Appendices

- Article 101: Scope, Organization, and Intent
- Article 201: Butt-Welded Insert Plates in Pressure Components
- Article 202: External Weld Buildup to Repair Internal Thinning
- Article 209: Alternatives to Postweld Heat Treatment
- Article 210: In-Service Welding Onto Carbon Steel Pressure Components or Pipelines
- Article 211: Weld Buildup, Weld Overlay, and Clad Restoration
- Article 212: Fillet Welded Patches
- Article 215: Repair Welding Considerations for Cr-Mo Steel Pressure Vessels
- Article 216: Welded Hot Taps in Pressure Equipment or Pipelines
- Article 304: Flaw Excavation and Weld Repair
- Article 305: Flange Repair and Conversion
- Article 312: Inspection and Repair of Shell and Tube Heat Exchangers
- Article 501: Pressure and Tightness of Piping and Equipment
- Article 502: Nondestructive Examination in Lieu of Pressure Testing for Repairs and Alternations

Note: API and ASME publications are copyrighted material. Photocopies of API and ASME publications are not permitted.

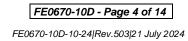






















API Certificate(s)

API-510 certificate will be issued to participants who have successfully passed the API-510 examination.



(2) Official Transcript of Records will be provided to the successful delegates with the equivalent number of ANSI/IACET accredited Continuing Education Units (CEUs) earned during the course.





Certificate Accreditations

Certificates are accredited by the following international accreditation organizations: -

• ACCREDITED
PROVIDER

The International Accreditors for Continuing Education and Training (IACET - USA)

Haward Technology is an Authorized Training Provider by the International Accreditors for Continuing Education and Training (IACET), 2201 Cooperative Way, Suite 600, Herndon, VA 20171, USA. In obtaining this authority, Haward Technology has demonstrated that it complies with the **ANSI/IACET 2018-1 Standard** which is widely recognized as the standard of good practice internationally. As a result of our Authorized Provider membership status, Haward Technology is authorized to offer IACET CEUs for its programs that qualify under the **ANSI/IACET 2018-1 Standard**.

Haward Technology's courses meet the professional certification and continuing education requirements for participants seeking **Continuing Education Units** (CEUs) in accordance with the rules & regulations of the International Accreditors for Continuing Education & Training (IACET). IACET is an international authority that evaluates programs according to strict, research-based criteria and guidelines. The CEU is an internationally accepted uniform unit of measurement in qualified courses of continuing education.

Haward Technology Middle East will award **8.0 CEUs** (Continuing Education Units) or **80 PDHs** (Professional Development Hours) for participants who completed the total tuition hours of this program. One CEU is equivalent to ten Professional Development Hours (PDHs) or ten contact hours of the participation in and completion of Haward Technology programs. A permanent record of a participant's involvement and awarding of CEU will be maintained by Haward Technology. Haward Technology will provide a copy of the participant's CEU and PDH Transcript of Records upon request.



British Accreditation Council (BAC)

Haward Technology is accredited by the **British Accreditation Council** for **Independent Further and Higher Education** as an **International Centre**. BAC is the British accrediting body responsible for setting standards within independent further and higher education sector in the UK and overseas. As a BAC-accredited international centre, Haward Technology meets all of the international higher education criteria and standards set by BAC.

Course Fee

US\$ 8,500 per Delegate + **VAT**. This rate includes Participants Pack (Folder, Manual, Hand-outs, etc.), buffet lunch, coffee/tea on arrival, morning & afternoon of each day.

Exam Fees

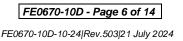
US\$ 1,410 per Delegate + VAT.















Course Instructor(s)

This course will be conducted by the following instructor(s). However, we have the right to change the course instructor(s) prior to the course date and inform participants accordingly:



Mr. Geoff Kaschula is a Senior Inspection Engineer with over 45 years of extensive experience within the Oil & Gas, Petrochemical, Process and Power Industries. His fields of specialization widely cover in the areas of **Design**, **Fabrication**, Construction, Installation, Commissioning, Inspection & Maintenance of Process Equipment such as Pressure Vessels, Piping Systems, Structures & Storage

Tanks; Condition Assessment of Rotating & Auxiliary Equipment like Compressors, Steam Turbines, Pumps, Heat Exchangers & Valves; Risk Based Inspection (RBI), Fitness-For-Service (FFS), In-Service Inspection & Condition Assessment, Steam Drums & Pressure Vessels, Tanks, Piping Inspection. Welding & Fabrication Engineering, Welding Technology. Fabrication, Welding Inspection, Advanced Integrity Management for Corrosion & Inspection, Failure Analysis, Flaw Evaluation, Remnant Life Determination, Capacity Reviews for Process and Power Equipment, Asset Management and Project Management. He has also worked extensively with international industry standards such as ASME VIII div 1 & 2, TEMA, BS/EN 13445, BS/EN 12952, API 650, API 653, ANSI B31.1, ANSI B31.3, PD5500, AWS D1.1, SANS 10162, just to name a few. Mr. Kaschula is currently the Director of RBI-Asset Management wherein he provides technical support and consultancy services in the field of physical infrastructure asset management.

During his career life, Mr. Kaschula has gained his practical and field experience through his various significant positions and dedication as the Director/Owner, Project Manager, QE Division Manager, Resident Inspection Engineer, Refurbishment Inspection Engineer, Inspection Engineer, Welding Engineer, Statutory Engineer. QA/QC **Appointed** Management Representative, Technical Assessor and Senior Instructor/Trainer for numerous international companies like the Parsons Brinckerhoff Africa, Weltech CC., Projects Expedited (Pty) Ltd., Airtec Davidson (Pty) Ltd. and Hubert Davies, Arnot & Hendrina Power Station, Projects Expedited, Airtech Davidson & the Department of Transport.

Mr. Kaschula has a National Diploma (Welding Engineer) and a Registered Professional Technologist and International Welding Technologist. Further, he is a Certified Instructor/Trainer, a Certified API 510 Pressure Vessel Inspector, a Certified API 570 Piping Inspector, a Certified API 580 Risk Based Inspector, a Registered Inspector & Competent Person for Boilers, Pressure Vessels & Pressure Equipment, an ISO 9001 Lead Auditor and a member of South African Institute of Welding. He has further delivered numerous trainings, courses, seminars, conferences and workshops internationally.



















Training Methodology

All our Courses are including Hands-on Practical Sessions using equipment, State-ofthe-Art Simulators, Drawings, Case Studies, Videos and Exercises. The courses include the following training methodologies as a percentage of the total tuition hours:-

30% Lectures

20% Practical Workshops & Work Presentations

30% Hands-on Practical Exercises & Case Studies

20% Simulators (Hardware & Software) & Videos

In an unlikely event, the course instructor may modify the above training methodology before or during the course for technical reasons.

Accommodation

Accommodation is not included in the course fees. However, any accommodation required can be arranged at the time of booking.

Course Program

The following program is planned for this course. However, the course instructor(s) may modify this program before or during the course for technical reasons with no prior notice to participants. Nevertheless, the course objectives will always be met:

Sunday, 06th of October 2024 **Day 1:**

Carracy, 00 or Cotober 2024
Registration & Coffee
Welcome & Introduction
PRE-TEST
Course Overview - API 510 Body of Knowledge Requirements
Exam Portal Overview
Service Restrictions - Joint Efficiencies - Radiography
<i>UW-3 Weld Categories</i> • <i>UW-51 RT Examination of Welded Joints</i> • <i>UW-52</i>
Spot Examination of Welded Joints
Break
Service Restrictions - Joint Efficiencies - Radiography (cont'd)
UW-11 RT & UT Examinations • UW-12 Maximum Allowable Joint
Efficiencies ● Exercises UW 3, 11 & 12
Lunch
Vessels Under Internal Pressure - Shell & Head Calculations
UG-27 Thickness of Shells under Internal Pressure
Break
Vessels Under Internal Pressure - Shell & Head Calculations (cont'd)
UG-32 Formulas & Rules for Using Formed Heads
Recap
End of Day One

Dav 2: Monday, 07th of October 2024

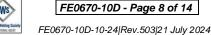
0730 - 0830	Review of Day 1
0830 - 1000	Exercise with Review
1000 - 1015	Break
1015 – 1230	Maximum Allowable Working Pressure
1013 - 1230	UG-98 Maximum Allowable Working Pressure
1230 - 1330	Lunch



















1330 – 1515	Hydrostatic Head Pressure
1550 - 1515	Hydrostatic Head Calculations
1515 - 1530	Break
	Hydrostatic – Pneumatic Tests
1530 - 1620	UG-99 Hydrostatic Test Pressure & Procedure • UG-100 Pneumatic Test
	Pressure & Procedure ● UG-102 Test Gages
1620 - 1650	Quiz 1
1650 – 1700	Recap
1700	End of Day Two

Tuesday, 08th of October 2024 Day 3:

,	1 4 5 6 6 7 6 6 6 6 6 6 6 6 6 6 6 6 6 6 6 6
0730 - 0830	Review of Day 2
0830 - 1000	Exercise with Review
1000 - 1015	Break
1015 - 1230	Postweld Heat Treatment
1230 - 1330	Lunch
1330 – 1515	Cylinder under External Pressure
1550 - 1515	UG-28 Thickness of Shells & Tubes (External Pressure)
1515 - 1530	Break
	Charpy Impact Testing
1530 - 1650	UCS-66 Materials ● UCS-67 Impact Testing of Welding Procedures ● UCS-68
	Design ● UG-84 Charpy Impact Test Requirements
1650 - 1700	Recap
1700	End of Day Three

Wednesday, 09th of October 2024 Dav 4:

Day 4.	Wednesday, 09 of October 2024
0730 - 0830	Review of Day 3
0830 - 1000	Exercise with Review
1000 - 1015	Break
	Fillet Welds & Reinforcement
1015 - 1230	UW-16 Weld Size Determination • UG-36 Openings in Vessels • UG-37
	Reinforcement of Openings • UG-40 Limits of Reinforcement
1230 - 1330	Lunch
	Materials Name Plates Data Reports
1330 - 1515	UG-77 Material Identification • UG-93 Inspection of Materials • UG-116
	Name Plate Markings
1515 - 1530	Break
1520 1620	Materials Name Plates Data Reports (cont'd)
1530 – 1620	UG-119 Name Plates ● UG-120 Data Reports
1620 – 1650	Quiz 2
1650 – 1700	Recap
1700	End of Day Four

Thursday, 10th of October 2024 Day 5:

0730 - 0830	Review of Day 4
0830 - 1000	Exercise with Review
1000 - 1015	Break
1015 – 1230	Corrosion Calculations Inspection Interval ● Corrosion Rate & Remaining Life ● Long & Short Term Corrosion Rates
1230 - 1330	Lunch



















1330 – 1515	ASME Section-IX Overview Article I General Requirements • Article II Welding Procedure Qualifications
1515 - 1530	Break
1530 – 1650	ASME Section-IX Overview (cont'd) Article III Welding Performance Qualifications ● Article IV Welding Data
1650 – 1700	Recap
1700	End of Day Five

Friday, 11^h of October 2024 Dav 6:

Day o.	Triday, Tr of October 2024
0730 - 0830	Review of Day 5
0830 - 1000	Exercise with Review
1000 - 1015	Break
1015 – 1230	Writing a Welding Procedure Specification Welding Procedures by Essential Variables
1230 - 1330	Lunch
1330 – 1515	Welder's Qualification Welder Testing & Qualification
1515 - 1530	Break
1530 - 1620	Welder's Qualification (cont'd)
1620 - 1650	Quiz 3
1650 – 1700	Recap
1700	End of Day Six

Dav 7: Monday, 14th of October 2024

Day 7.	Monday, 14" Of October 2024
0730 - 0830	Review of Day 6
0830 - 1000	Exercise with Review
1000 – 1015	Break
1015 – 1230	Review of WPS's & PQR's Practice WPS/PQR reviews
1230 - 1330	Lunch
1330 – 1515	ASME Section-V: NDE Article 1 General Requirements ● Article 2 Radiographic Testing Appendix 4 - Section VIII Rounded Indications ● Article 23 SE-797 Standard Practice for Measuring Thickness by the Pulse-Echo Contact Method ● Appendix 12 - Section VIII Ultrasonic Acceptance Criteria
1515 - 1530	Break
1530 – 1650	ASME Section-V: NDE (cont'd) Article 6 - Penetrant Testing ● Appendix 8 - Section VIII Methods for Liquid Penetrant Exam ● Article 7 - Magnetic Particle Examination ● Appendix 6 - Section Magnetic Particle Examination
1650 – 1700	Recap
1700	End of Day Seven

Tuesday, 15th of October 2024 Day 8:


0730 - 0830	Review of Day 7
0830 - 1000	Exercise with Review
1000 - 1015	Break



















	API RP 577 Welding Inspection & Metallurgy
1015 - 1130	Definitions • Welding Inspection • Welding Processes • Welding Procedure •
	Welding Materials
	API RP 577 Welding inspection & Metallurgy (cont'd)
1130 - 1230	Welder Qualification • Non-Destructive Examination • Metallurgy •
	Refinery & Petrochemical Welding Issues • Terminology & Symbols
1230 - 1330	Lunch
	API RP 577 Welding inspection & Metallurgy (cont'd)
1330 - 1430	Actions to Address Improperly Made Production Welds • Welding Procedure
	Review ● Guide to Common Filler Metals ● Example Report of RT Results
1430 - 1515	Part 0 How does it Work?
1515 - 1530	Break
	API 571: Damage Mechanisms Part 1
	Temper Embrittlement • Brittle Fracture • Thermal Fatigue •
1530 - 1620	Erosion/Erosion-Corrosion • Mechanical Failure • Atmospheric Corrosion •
	Corrosion Under Insulation (CUI) • Cooling Water Corrosion • Boiler Water
	Condensate Corrosion ● Sulfidation
1620 - 1650	Quiz 4
1650 - 1700	Recap
1700	End of Day Eight

Day 9: Wednesday, 16th of October 2024

Day 9:	Wednesday, 16" of October 2024
0730 - 0830	Review of Day 8
0830 - 1000	Exercise with Review
1000 - 1015	Break
1015 – 1100	API 571: Damage Mechanisms Part 1 (cont'd) Chloride Stress Corrosion Cracking (Cl-SCC) ◆ Corrosion Fatigue ◆ Caustic
	Stress Corrosion Cracking (Caustic Embrittlement) • Wet H2S Damage (Blistering/HIC/SOHIC/SCC) • High Temperature Hydrogen Attack (HTHA)
1100 – 1145	API 571: Damage Mechanisms Part 2
	Temper Embrittlement • Brittle Fracture • Thermal Fatigue •
	Erosion/Erosion-Corrosion • Mechanical Failure • Atmospheric Corrosion •
	Corrosion Under Insulation (CUI) ● Cooling Water Corrosion
	API 571: Damage Mechanisms Part 2 (cont'd)
	Boiler Water Condensate Corrosion • Sulfidation • Chloride Stress Corrosion
1145 - 1230	Cracking (Cl-SCC) • Corrosion Fatigue • Caustic Stress Corrosion Cracking
	(Caustic Embrittlement) • Wet H2S Damage (Blistering/HIC/SOHIC/SCC) •
	High Temperature Hydrogen Attack (HTHA)
1230 - 1330	Lunch
	Overview - API 510 Inspections of Pressure Vessels
	Scope • Organization • Types & Definitions of Maintenance Inspections •
1330 - 1430	Welding on Pressure Vessels • Repairs & Alterations
	Overview - API 576 Pressure Relieving Devices
	• Scope • Types of Pressure Relieving Devices • Applications • Limitations
	Overview - API 572 Inspection of Pressure Vessels
1430 – 1515	<i>Scope</i> ● <i>Reasons for Inspection</i> ● <i>Causes of Deterioration</i> ● <i>Methods of Repairs</i>
	• Inspection Records & Report
1515 - 1530	Break
1530 - 1620	API 578: Material Verification Program for New & Existing Alloy
	Piping Systems API Recommended Practice
1620 - 1650	Quiz 5
1650 - 1700	Recap
1700	End of Day Nine





















Day 10:	Thursday, 17 th October 2024
---------	---

Day 10:	Thursday, 17" October 2024
0730 - 0830	Review of Day 9
0830 – 1000	ASME PCC-2: Repair of Pressure Equipment & Piping
	Scope, Organization & Intent • Applicability & Limitations of Repair
	Methods Covered by ASME PCC-2 • Choosing Correct Repair Technique for
	Given Defects • Cost-effective Repairs
1000 - 1015	Break
1015 – 1130	ASME PCC-2: Repair of Pressure Equipment & Piping (cont'd)
	Detailed Repair Methods & Inspection Techniques • Inspection of Pressure
	Vessels, Rating, Repair & Alteration • Remaining Life Calculation of
	Pressure Vessels
	ASME PCC-2: Welded Repairs
	Butt-Welded Insert Plates in Pressure Components • Weld Overlay to Repair
1130 - 1230	Internal Thinning • Welded Leak Box Repair • Full Encirclement Steel
1130 - 1230	Reinforcing Sleeves for Piping • Fillet Welded Patches • Alternatives to Post-
	Weld Heat Treatment • In-Service Welding onto Carbon Steel Pressure
	Components or Pipelines • Weld Build-up, Weld Overlay & Clad Restoration
1230 - 1300	Lunch
	ASME PCC-2: Mechanical Repairs (Non-Welding Repairs)
1300 - 1330	Flange Repair • Mechanical Clamp Repair • Inspection & Repair of Shell &
	Tube Heat Exchangers ● Examination & Testing
1330 - 1515	ASME PCC-2: Mechanical Repairs (Non-Welding Repairs) (cont'd)
	Pressure & Tightness Testing of Piping & Equipment • Pneumatic Testing-
	Do's & Don'ts • Non-destructive Examination in Lieu of Pressure Testing
	for Repairs & Alterations • Relevance of ASME PCC-2 Standard with API
	510 & API 570 Codes • Documentation & Records of Repairs
1515 - 1530	Break
1530 - 1615	General Course Material Review & Discussion
1615 - 1630	POST-TEST
1630 - 1645	Course Conclusion
1645 – 1700	Presentation of Course Certificates
1700	End of Course

MOCK Exam

Upon the completion of the course, participants have to sit for a MOCK Examination similar to the exam of the Certification Body through Haward's Portal. Each Participant will be given a username and password to log in Haward's Portal for the Mock exam during the 7 days following the course completion. Each participant has only one trial for the MOCK exam within this 7-day examination window. Hence, you have to prepare yourself very well before starting your MOCK exam as this exam is a simulation to the one of the Certification Body.



















Practical Sessions

Practical sessions will be organized during the course for delegates to practice the theory learnt. Delegates will be provided with an opportunity to carryout welding inspection using the "IntegriWISETM" simulator, "American Welding Society (AWS) Tool Kit" and "Structural Weld Replica Kit", suitable for classroom training.













<u>Course Coordinator</u>
Mari Nakintu, Tel: +971 2 30 91 714, Email: <u>mari1@haward.org</u>



















